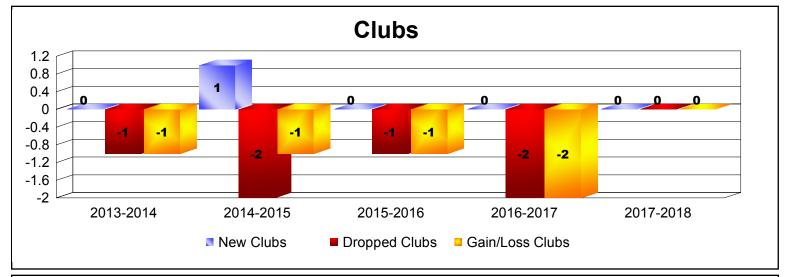
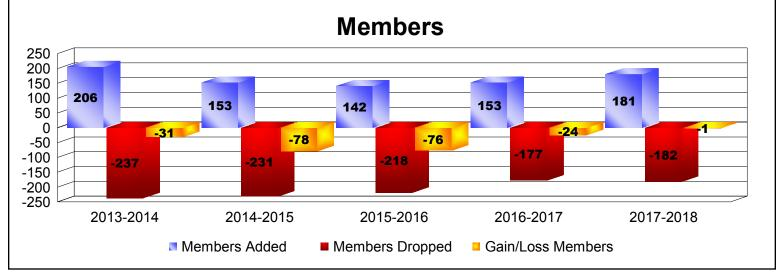
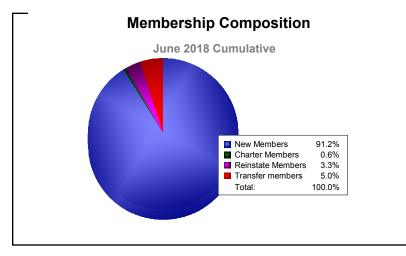
District 19 G

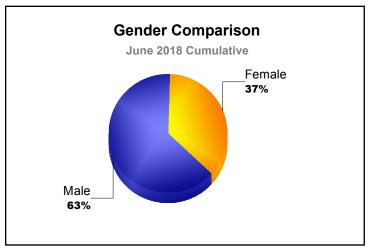
As of June 2018 Cumulative

Year	New Clubs	Dropped Clubs	Gain/ Loss Clubs	New Members	Charter Members	Reinstate Members	Transfer Members	Total Member Added	Total Members Dropped	Gain/ Loss Members
2013-2014	0	-1	-1	147	2	2	55	206	-237	-31
2014-2015	1	-2	-1	100	22	7	24	153	-231	-78
2015-2016	0	-1	-1	114	2	3	23	142	-218	-76
2016-2017	0	-2	-2	115	2	10	26	153	-177	-24
2017-2018	0	0	0	165	1	6	9	181	-182	-1
Average	0	-1	-1	128	6	6	27	167	-209	-42









MBR0065 Page 1 of 1 8/27/2018 9:21:13AM